## INSTALLATION OF FURNISHINGS, FITTINGS AND EQUIPMENT




Figure 1: Research Commons (Masters)



Figure 2: Lecture Room



Figure 3: Research Commons (PhD)




Figure 4: Traffic Engineering and Simulation Lab



Figure 5: Board Room



Figure 6: Reception



Figure 7: Meeting Room



Figure 8: Director's Office





Figure 9: Offices



Figure 10: Auditorium



Figure 11: Hamburg Wheel Tracker



Figure 12: Centrifuge Extractor (Bitumen) Explosion Proof



Figure 13: Asphalt Rolling Thin Film Oven



Figure 14: Planetary Asphalt Mixer



Figure 15: Air Compressor




Figure 16: Counting Bench Scale (Weighing Scale)



Figure 17: Pico Count 2500



Figure 18: Pico Count 4500



Figure 19: Pressure Aging Vessel



Figure 20: Oven 50°C to 300°C